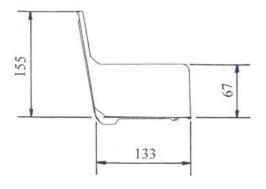
Manthorpe Building Products

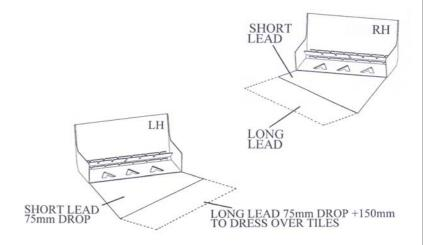
Product Information Sheet

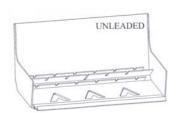
Catchment Tray

CODE GW293









Description:

The GW293 Catchment Tray is located at the lowest point of the abutment. Up stands at both ends of the tray ensure that the water which runs down from the trays above is collected and safely diverted out of the wall.

A G950 Weep Vent must be used in conjunction with this tray to drain the collected water away. The tray has a unique front mortar clip that can be removed at any time once the mortar has set leaving a 25mm deep aperture into which the lead is inserted and

The tray also features an injection moulded mortar trap which ensures a clear water path by reducing the risk of mortar droppings and other debris completely blocking the tray, although care should still be taken to keep the trays clear from mortar and other building debris.

The GW293 Catchment Tray can also be supplied with short or long lead securely attached with staples and sealant in either code 4 or code 5 (special order) lead.

Note: - When ordering trays please state roof pitch and whether short or long is required.

COLOURS	Black
PACKING DETAILS	Packed in 25's in cardboard box (Unleaded).
WEIGHT	6.4kg per pack
MATERIAL	Polypropylene
MANUFACTURING PROCESS	Injection Moulded
SUITABLE FOR CLEAR CAVITY WIDTHS	50mm to 100mm
SUITABLE FOR PITCHES	17.5 to 50 degrees (75mm Coursing)
BED SIZE	102.5mm

References:

BRE : Building Elements Walls, Windows, Doors

BRE: DIGEST 262, 380

BSI : BS5628

BSI : BS8000 Part 3

BSI : BS8215

The company maintains a policy

NHBC: Standards 6.1

MANTHORPE BUILDING PRODUCTS LTD MANTHORPE HOUSE BRITTAIN DRIVE CODNOR GATE BUSINESS PARK

secured with lead wedges.

RIPLEY
DERBYSHIRE DE5 3ND

TEL: 01773 514 200 FAX: 01773 514 262 EMAIL:

sales@manthorpe.co.uk

www.manthorpe.co.uk

DRN M.L.W.O

without notice.

Date 01.08.03

DRG No

Issue

of continuous development of its product range and reserves the right to amend the specification

